# **EX800-SERIES**INSERTION ELECTROMAGNETIC FLOW SENSOR





#### **APPLICATIONS**

Conductive fluids

Small pipe applications (1"-12")

**Industrial processes** 

Chemical metering pumps

Fertigation

#### **Features**

- No moving parts
- Economical
- Durable
- Easy to install
- Easy to maintain

**EX800-Series** insertion electromagnetic flowmeters are designed for use with conductive liquids in 1 to 12" pipe. A choice of materials (stainless steel, brass, and PVC) allows the meter to adapt to a range of temperature, pressure, and corrosive environments.

The EX800 is highly suitable for difficult applications with changing viscosities and pulsating flows, such as air-driven diaphragm pumps. With no moving parts, these meters can be used in "dirty water" applications where debris would foul a mechanical meter. Like all magmeters, when used in chemical injection applications, these meters should be installed upstream of the chemical line (or far enough downstream to allow complete mixing of fluids before the meter).

Designed for modularity and versatility, the EX800-Series has a current-sinking pulse output that can be combined with the appropriate transmitter or indicator for the application. For basic rate/total and pulse output, the FT430 is best. For analog output and display of rate and total, the FT440 can be used. Blind analog output is provided by the AO55. The PD10 can be used to divide the pulse for pacing chemical metering pumps. Electronic modules can be wall- or meter- mounted. If the EX800 meter is used with a programmable controller, the output signal can be fed direct, with no other conditioning required.

EX800-Series fixed depth insertion meters require special fittings. Factory installation in the fitting ensures correct depth placement in the pipe. The EX800-Series meter can be ordered in a full power model when a source of electricity is available, or in a low power model that can run on an external battery with solar panel.

Reverse flow output and immersibility are optional.

## **Contact Your Supplier**





#### **Features**



## **Specifications\***

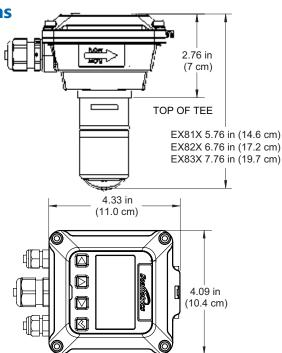
Pipe Size		1" to 12"			
Power		Full Power: 12 - 24 Vdc, 250mA	Low Power: 12 - 24 Vdc, 40mA average with 250mA peaks		
Materials Housing		Powder-coated cast aluminum			
	Sensor Body	316 Stainless Steel, Brass, or PVC			
	O-ring	EPDM (Viton® optional)			
	Electrodes	Hastelloy			
	Electrode Cap	PVDF (Kynar®)			
		Brass/Stainless Steel	PVC (See Pressure vs. Temp. Chart)		
Maximum Pres	sure	200 psi (14 bar)	150 psi (10 bar) @ 75° F (24° C)		
Temperature	Ambient	0° to 160° F (-17° to 72° C)	0° to 160° F (-17° to 72° C)		
	Fluid	32° to 200° F (0° to 93° C)	32° to 130° F (0° to 55° C) @ 0 psi		
Minimum Cond	ductivity	20 microSiemens/cm	20 microSiemens/cm		
Flow Velocity		0.28 to 20 ft/sec (0.08 - 6.09 m/sec)	0.28 to 20 ft/sec (0.08 - 6.09 m/sec)		
Accuracy		± 1% of full scale	± 1% of full scale		
Output		Square wave pulse, opto-isolated, 500	Square wave pulse, opto-isolated, 500 Hz @ 20 ft/sec		
Empty Pipe Detection		Software, defaults to zero flow	Software, defaults to zero flow		
Cable			Standard 18' (6m), #22 shielded twisted pair, 4-conn. Max. cable run at 24 Vdc = 1000' (300m); at 12 Vdc = 500' (150m). For other circumstances, contact the factory.		
Regulatory		<b>(</b> € Mark	( € Mark		

<sup>\*</sup>Specifications subject to change • Please consult our website for current data (www.seametrics.com). Kynar is a registered trademark of Arkema, Inc., Viton is a registered trademark of DuPont Corporation.

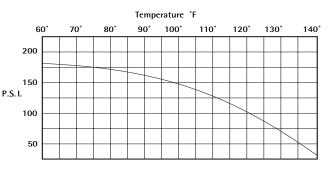
253.872.0284 Page 2



#### **Dimensions**



#### **Pressure vs. Temperature (PVC)**



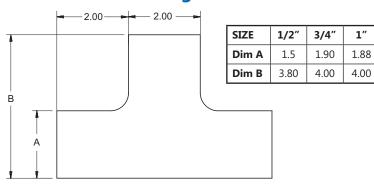
### **Flow Range**

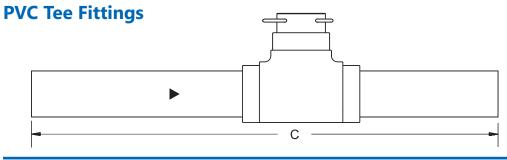
Nominal Pipe Size	1"	1½"	2″	3″	4"	6"	8"	10"	12"
Min GPM	.69	1.5	2.7	6.2	11	25	43	68	99
Min LPM	2.6	5.6	10.2	23.4	41	94	162	257	374
Max GPM	49	110	196	440	783	1760	3130	4900	7050
Max LPM	185	416	741	1665	2963	6662	11848	18548	26687

## **EX800-Compatible Fittings**

	Tee	Saddle	Weld/Braze	Sweat Tee
Bronze	1"- 4"	3"- 4"	3"- 12"	1"- 4"
PVC	1"- 2"	3"- 8"	Х	х
Stainless Steel	1"- 2"	Х	3"- 12"	Х
Carbon Steel	1"- 2"	Х	3"- 12"	Х
<b>Ductile Iron</b>	Х	3"- 12"	Х	Х

#### **PVC Block Tee Fitting**





SIZE	1-1/2"	2"
Dim C	19.2	19.9

1"

253.872.0284 Page 3



#### **How to Order**

_	Description	Size	Sensor Material	Options
Sensol	Sensor Only.	1" - 3" = EX810 4" - 10" = EX820 12" = EX830	Brass = B 316 Stainless Steel = S PVC = P	Reverse Flow Output = -15 *Immersible = -40 Low Power Option = -50 Viton® O-Ring = -125

d Z	Description	Size	Sensor Material	Options
AO55	Blind 4-20 mA analog	1" - 3" = EX812	Brass = B	Reverse Flow Output = -15
Mounted	transmitter (AO55)	4" - 10" = EX822	316 Stainless Steel = S	Low Power Option = -50
on Sensor	mounted on the sensor.	12" = EX832	PVC = P	Viton® O-Ring = -125

	Description	Size	Sensor Material	Options
FT430 Mounted on Sensor	Rate & total indicator with pulse, externally powered (FT430) mounted on the sensor.	1" - 3" = EX813 4" - 10" = EX823 12" = EX833	Brass = B 316 Stainless Steel = S PVC = P	Reverse Flow Output = -15 Tamper Evident Kit = -32 Low Power Option = -50 Non-resettable Total = -64 Viton® O-Ring = -125 Hinged Display Cover= -126

o o	Description	Size	Sensor Material	Options
DL76 Mounte on Senso	Data logger (DL76) mounted on the sensor.	1" - 3" = EX816 4" - 10" = EX826 12" = EX836	Brass = B 316 Stainless Steel = S PVC = P	Reverse Flow Output = -15 Tamper Evident Kit = -32 Low Power Option = -50 Viton® O-Ring = -125

	Description	Size	Sensor Material	Options
PD10 Mounted on Sensor	Pulse Divider (PD10) mounted on the sensor.	1" - 3" = EX818 4" - 10" = EX828 12" = EX838	Brass = B 316 Stainless Steel = S PVC = P	LMI Pump Connector = -06 Reverse Flow Output = -15 10 Ft. Cable for LMI Connector = -37 Low Power Option = -50 Roytronic® Series-A Pump / 5-pin Connector = -106 Viton® O-Ring = -125

_	Description	Size	Sensor Material	Options
FT440 Mounted on Sensor	Rate & total indicator with pulse & 4-20 mA output, loop powered (FT440) mounted on the sensor.	1" - 3" = EX819 4" - 10" = EX829 12" = EX839	Brass = B 316 Stainless Steel = S PVC = P	Reverse Flow Output = -15 Tamper Evident Kit = -32 Low Power Option = -50 Non-resettable Total = -64 Viton® O-Ring = -125 Hinged Display Cover= -126

\* Immersible to maximum of 3 ft (1m), up to 2 weeks Roytronic is a registered trademark of Milton Roy Company. Viton is a registered trademark of DuPont Corporation.